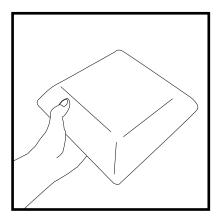
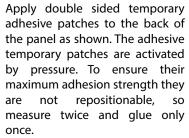


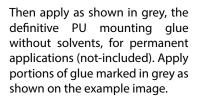
## **ECOISO® QUADCORK**



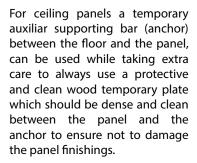
Prior to application, always clean all surfaces before applying any glue, ensuring them free of dust or grease. A vacuum cleaner can be used to clean any dust before any glue.

Mark the measurements of the panel on the surface you are applying the panel to.




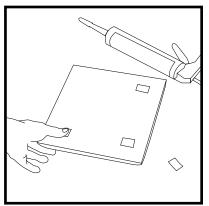


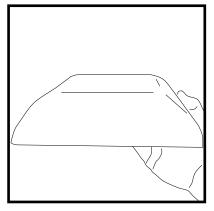
Place the panel on the surface and press it gently and homogeneously during the mounting glue's curing time, average aprox. time 2 hours.

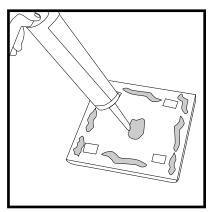


Between the anchor and the floor a protective material like a simple piece of wood or dense foam also should be used to protect floor finishings.









NOTICE: Adhesive time is entirely dependant on the weight of the panel to be glued. Always consult the mounting glue specifications. Adhesive gluing times can vary with humidity and temperature. Make sure that the room temperature and humidity is within the acceptable product values available on our website.

## JOCAVI<sup>™</sup> International

Av. Pedro Álvares Cabral Sintra-Estoril V - B18 2710-297 Sintra, Portugal Phone: +351 21 924 30 97 www.jocavi.net | info@jocavi.net

## JOCAVI ™ USA Corporation

727 Commercial Ave, Unit H Carlstadt NJ 07072 Phone: +1 (973) 536 18 32 Cell: +1 (917) 294 34 11 www.jocaviusa.com | info@jocaviusa.com

